Business STRATA: G[®] Financial Calculators

- * Produce on-the-spot, integrated P&L and Cash Flow pro formas
- * Built-in KPI Benchmarks for 67 client business types
- Customized to four major business categories
- * Engaging "What if...?" calculators draw out your client's good judgment

for **RESTAURANTS**

STRATA:G[®] Cash Flow Calculator for Restaurants **KPI Benchmarks**, Restaurants **KPI Calculator for Restaurants**

for PROFESSIONAL Firms

STRATA: G[®] Cash Flow Calculator for Professional Firms **KPI Benchmarks, Professional Firms KPI Calculator for Professional Firms**

for SERVICE Businesses

STRATA:G[®] Cash Flow Calculator for Service Businesses **KPI Benchmarks for Service Businesses KPI Calculator for Service Businesses**

for RETAIL Operations

STRATA: G[®] Integrated Calculator for Retail Operations **KPI Benchmarks**, Retail Operations **KPI Calculator, Retail Operations**





All four STRATA: Calculators work the same way

COMPARE to Benchmarks Pro Forma Monthly CASH FLOW



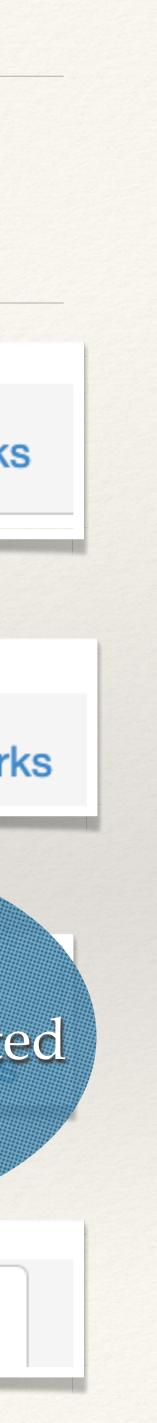
COMPARE to Benchmarks

Pro Forma Monthly CASH FLOW

Step #4: SHOW calculated KPI's

Pro Forma Monthly CASH FLOW

COMPARE to Benchmarks



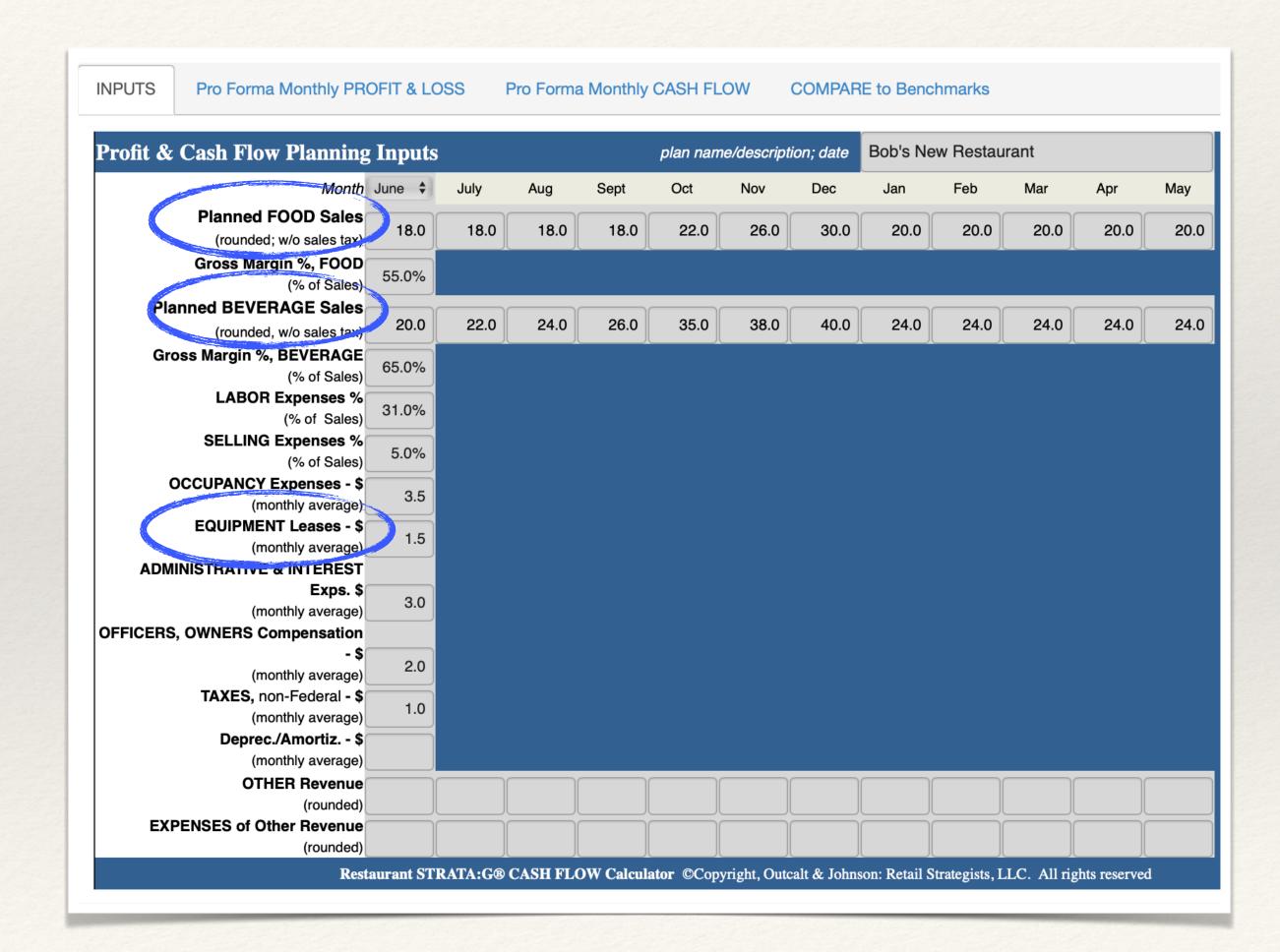
Quick Start Guide

- * Step #1 INPUT "best guess-timates" for revenue, gross margin, expenses. (Close counts! This is for projecting, not accounting.)
- * Step #2 SHOW pro forma P&L. (Make adjustments? It's easy. Immediately show the impact.)
- * Step #3 SHOW pro forma integrated Cash Flow. (This can be an attention-grabber!)
- * Step #4 SHOW calculated KPI's for this plan.
- like. Then PRINT it out. (And set the next meeting to review and update!)

* Step #5 - Help your client continue to play "what if...?" until they get a plan they

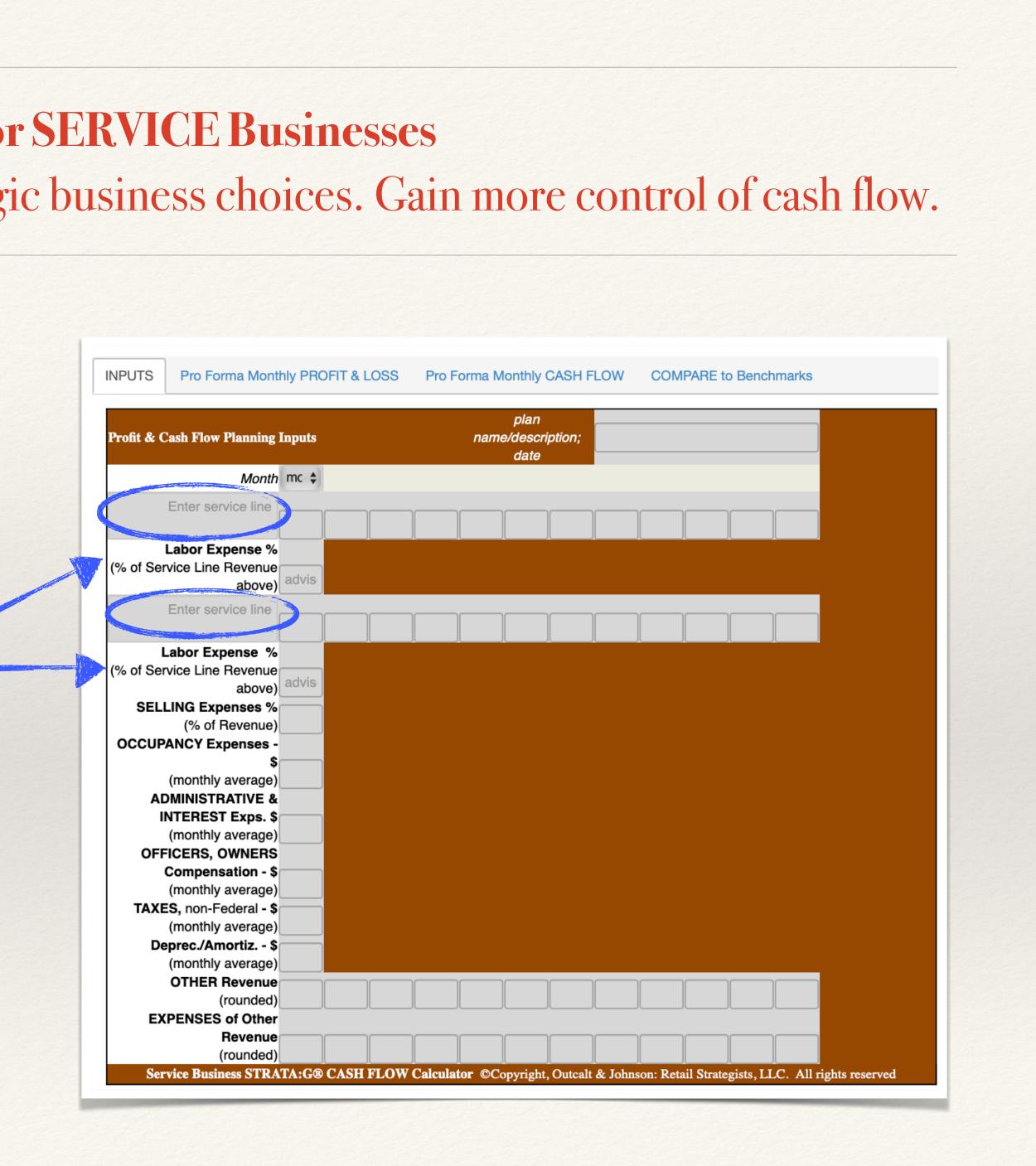
STRATA: G Calculator for RESTAURANTS Project beyond breakeven. Happiness is positive cash flow!

- Separate revenue inputs: Food and Beverage
- * Easily adjust and compare mix of revenue
- Optional fixed expense input: Equipment
 Leases
- * All expenses entered by "bucket"
- KPI Benchmarks for all four restaurant categories found in your community



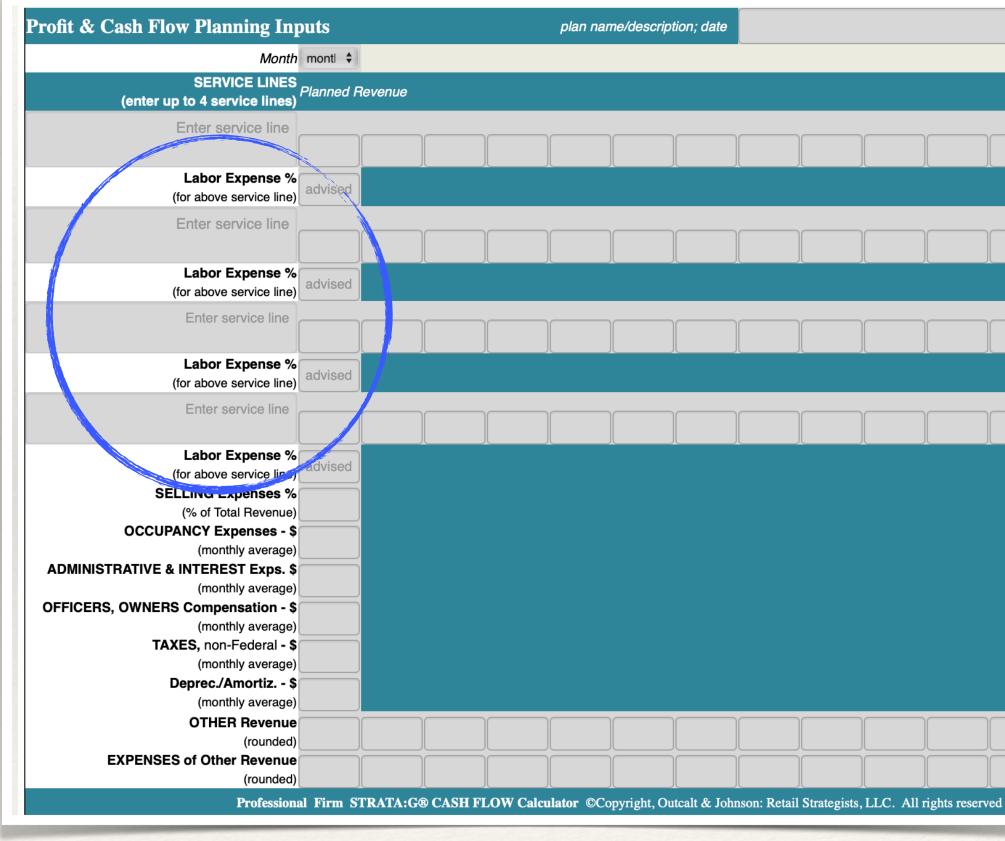
STRATA: G Calculator for SERVICE Businesses See cause-effect connections. Quickly compare strategic business choices. Gain more control of cash flow.

- Two customizable service line revenue inputs
- * Easily adjust and compare mix of revenue
- Labor expense percentage input for each service line
- * All other expenses entered by "bucket"
- KPI Benchmarks for eight business types in your community



STRATA: C Calculator for PROFESSIONAL Firms It's dynamic! Compare financial implications. Make informed choices.

- * Four customizable service line revenue inputs
- * Separate labor expense percent inputs for each service line
- * Easily adjust and compare service line profitability
- * All expense entries are by "bucket", easing "what if...?" comparisons
- * Integrated pro forma Cash Flow includes optional inputs for Accounts Receivable

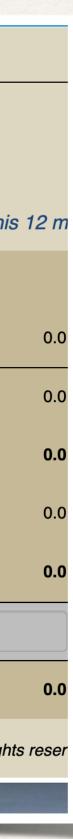




STRATA: G Calculator for RETAIL Operations *Integrating...* the P&L plus the inventory mix into a monthly cash flow. In real time. Powerful!

- Input planned Sales and Gross Margins by month
- * Expenses entered by "buckets"
- Inventory turn rate drives inventory buying plan. Change turns, see immediate impacts.
- Integrated *pro forma* Cash Flow shows causeeffect connections between sales, margins, expenses, and inventory turns on cash flow.
 All in real time!
- * KPI Benchmarks for forty-one types of retail operations that are found in your community

Beginning Inventory @Cost (rounded, 000s											
Targeted Inventory Turn		-									
Projected Inventory									projected GMROI for		
Mont	1.2 1.3										
Planned Mdse. Sales (from P&L	1.4 1.5 1.6	0	0.0	0.0	0.0	0.0	0.0	0.0	0.0	0.0	0.0
Cost of Goods Sole	1.0 1.7 1.8	0	0.0	0.0	0.0	0.0	0.0	0.0	0.0	0.0	0.0
Targeted Ending Inventory @Cos	1.9	0	0.0	0.0	0.0	0.0	0.0	0.0	0.0	0.0	0.0
Beginning Inventor @Cos		0	0.0	0.0	0.0	0.0	0.0	0.0	0.0	0.0	0.0
Gross Open-to-Bu @Cos	2.3 2.4	0	0.0	0.0	0.0	0.0	0.0	0.0	0.0	0.0	0.0
Inventory On Orde @Cost (rounded, 000's	2.5 2.6										
NET Open-to-Buy @Cos	2.7 2.8	0	0.0	0.0	0.0	0.0	0.0	0.0	0.0	0.0	0.0
The Reta	2.9 3	1-1	INTEGRA	TED Calo	culator™	©Copyr	ight, Outca	lt & Johnso	n: Retail Sti	rategists, Ll	LC. All



To Recap: Getting Started Guide STRATA: G Financial Calculators for Professional Firms • Service Businesses • Restaurants • Retail

- Step #1 INPUTS go in quickly
- * Step #2 SHOW pro forma P&L
- * Step #3 SHOW pro forma integrated Cash Flow.
- * **Step #4 -** SHOW calculated KPI Benchmarks for this plan.
- * Step #5 With your client, continue to make "what if...?" adjustments until they have a plan they like. Then PRINT. (And set the next meeting to review and update!)

